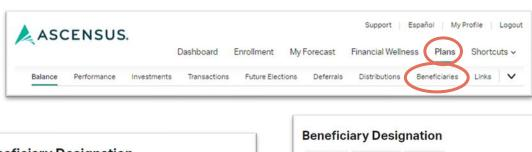


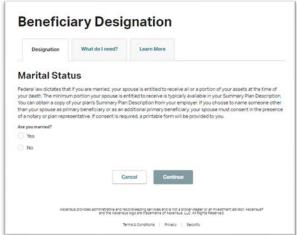
Your Retirement Plan

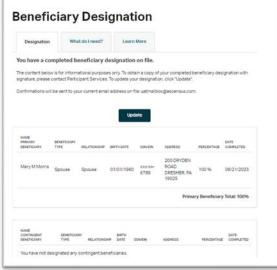
How to Designate Your Beneficiary

Your account management website <u>secure.ascensus.com</u> provides you with the ability to update your retirement plan beneficiaries online. You can enter, change, and review your beneficiary designations online at any time.

Please take time now to enter your designated beneficiaries on the site. Your new entries will supersede all prior beneficiary designations. To access, go to the *Beneficiaries* section under the *Plans* tab. Please select your *Marital Status* in order to see your current beneficiaries. In order to add or update your beneficiaries please select +add/update beside Primary Beneficiaries or Contingent Beneficiaries.







Note that some designations require notarized spousal consent.



Questions? Call our Participant Service Center at 844-749-9981 Monday through Friday, 8 a.m. to 8 p.m. ET.